

Example Founders Lesson Plans

Bible Previous Lesson 🗞 Founders 🗞 Growers 🔅 Thinkers 🗞 Leaders 🗞 Next Lesson Lesson Number: 30 \sim Update Bible NT Math Primer Reading K Science Botany History Literature Mary and Martha Read Think Do 10 >> 16 » 10 » 1 Matthew 19:16-30 When you have company at your house, who does most of the Ministry: Invite someone over to share dinner with your family Blessings worK? tonight and make all the preparations. (Large group) Invite the principal to a class party. Beginners Bible Was Martha wrong to work hard or to be upset with Mary? pgs 385-390 Mary and Martha How do we spend time with Jesus today? Beginners Bible Do we need to be afraid of death? pgs 418-422 Lazarus Lives Again Notes Memorize: "Yet it shall not be so among you; but whoever desires to become great among you, let him be your servant. "And whoever desires to be first among you, let him be your slave-- just as the Son of Man did not come to be served, but to serve, and to give His life a ransom for many." ~ Matthew 20:26-28

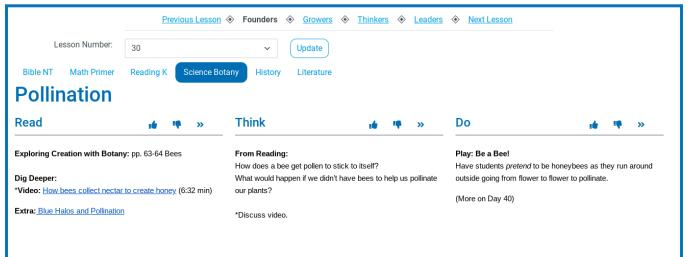
Math

Geometric Shapes: Triangles							
Notes							
Look for triangles around the classroom. As they look for triangles, use words that describe their positions. Ask if a shape is above, below, beside, in front of, behind or next to another object.							
Extra							
*Game: <u>Shark Tank Tangram Challenge</u>							
*Cut out a few rectangles, circles, triangles, and squares from colored paper and have students call out what shape it is. You could even add additional shapes (rhombus, octagon, semi-circle, oval, etc).							

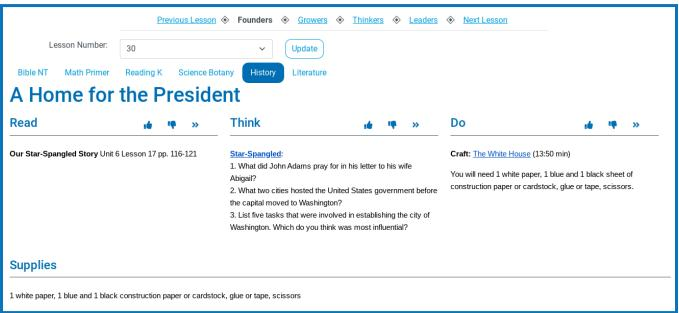
Reading

	Previous Lesson	♦ Founders ♦ <u>Grow</u>	ers 🗞 <u>Thinkers</u> 🗞	Leaders	♦ <u>Next Lesson</u>	_	
Lesson Number:	30	 ✓ Update 					
Bible NT Math Primer Reading K Science Botany History Literature							
The Letter B							
Read	1 6 1 9 >>	Script	14 IV	»	Do	1 6 14 >>	
Teacher's Edition Before We Re	ead p. 13 Blue and Green	Use the Teacher's Edition Before We Read script found on p. 13 with students.			Helping Yourself pp. 29-30		
Before We Read (for students) p. 23					Create: Letter 'Bb' Bear		
Teacher's Edition: Learning The Lesson 23 p. 37 The Letter B	rough Sounds Book 1	Use the Teacher's Edition: Learning Through Sounds Book 1 script found on p. 37 with students.			Make a letter 'Bb' on cardsto of a bear to put on the letter.	ck. Have students print an image	
Learning Through Sounds Boo	k 1 (for students) p. 31	Game: p. 37 in Teacher's Edition Learning Through Sounds - Play a guessing game with students around the letter Bb.			Add the Letter B to your consonant house.		
*Video: The Letter B Song (2:31)	min)						
Supplies							
Letter 'Bb' on cardstock, printed image of a bear							

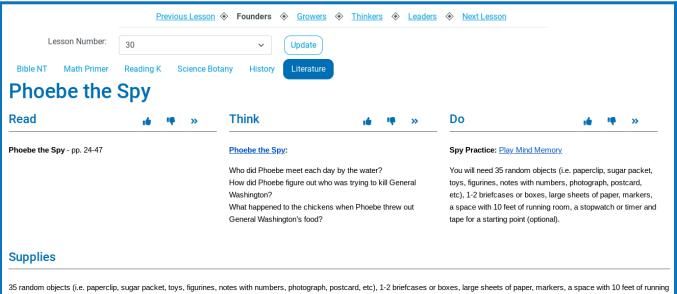
Science



History



Literature



room, a stopwatch or timer and tape for a starting point (optional)